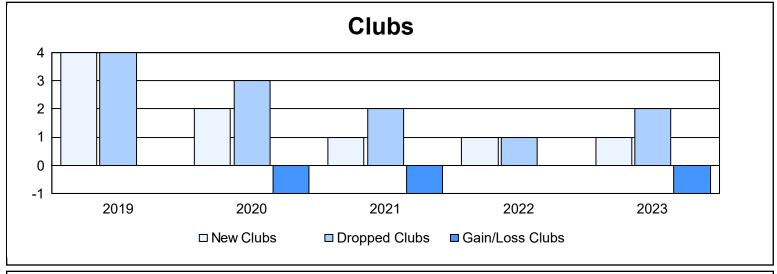
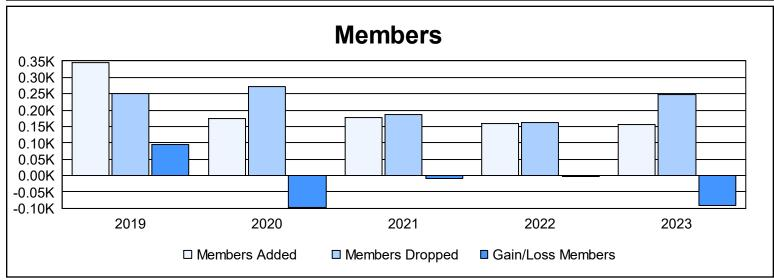
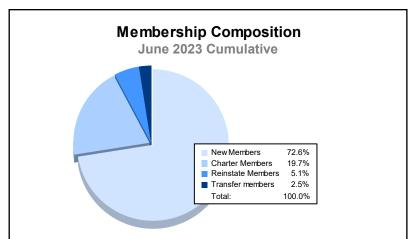
District 16 J

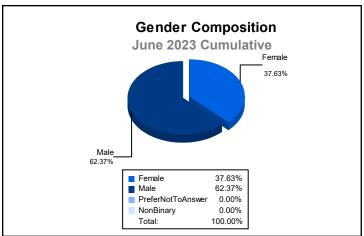
As of June 2023 Cumulative

Year	New Clubs	Dropped Clubs	Gain/ Loss Clubs	New Members	Charter Members	Reinstate Members	Transfer Members	Total Member Added	Total Members Dropped	Gain/ Loss Members
2018-2019	4	4	0	215	96	23	10	344	250	94
2019-2020	2	3	-1	107	48	17	2	174	271	-97
2020-2021	1	2	-1	138	26	7	5	176	186	-10
2021-2022	1	1	0	123	21	13	1	158	161	-3
2022-2023	1	2	-1	114	31	8	4	157	249	-92
Average	2	2	-1	139	44	14	4	202	223	-22









MBR0065 Page 2 of 2 9/8/2023 4:13:09PM